## International Journal of Agriculture and Food Science



International Journal of Agriculture and Food Science is a peer reviewed, indexed, refereed and open access journal. Considers review and research articles related to agricultural economics, agro-ecosystems, Crop physiology, crop production and management, agro-climatology and agronomic modeling, farmers psychology, plant-soil relationships, crop quality and post-harvest physiology, Cropping of sustainable development, farming and cropping systems, plant protection and nutrition, genetic and breeding resources, storage technologies, etc.

Editor-in-Chief: Dr. Manas Mohan Adhikary Editorial Board ISSN: P-ISSN: 2664-844X, E-ISSN: 2664-8458 Abbreviated Title: Int. J. Agric. Food Sci. Impact Factor: 5.6 DOI: https://dx.doi.org/10.33545/2664844X

The journal provides the choice of both open access and subscription mode of publication to the authors and publishes almost all types of write-ups like research articles, reviews, case reports, case studies, commentary, letters to the editor, mini-reviews, opinions, short communication, book review, editorials, etc.

All the articles submitted to the journal are suitably reviewed by experts and the honorary editorial board. Prospective authors can submit their manuscripts at agri.submit@gmail.com. Read Instructions to Author for more details.

#### The Journal is Indexed and Abstracted in the Following Databases



## Editorial Board

Editor in Chief			
	Dr. Manas Mohan Adhikary Professor Department of Agricultural Extension, Bidhan Chandra Krishi Viswavidyalaya, West Bengal, India Email: dradhikary@gmail.com		
Editors			
	Dr. Dipan Adhikari (Ph.D.) Assistant Professor Department of Botany, Hooghly Mohsin College Chinsurah, Hooghly, West Bengal, India Email: dipanadhikari@gmail.com		
	Dr. J. John Peter Paul (M.Sc., M.Phil., Ph.D.,) Assistant Professor Department of Botany, St. Xavier & College (Autonomous), Palayamkottai, Tamil Nadu, India Email: johnarock2008@yahoo.com Phone: 9442955038		
	Rahman Ahm Mahbubur Associete Professor Department of Botany, University of Rajshahi, Rajshahi, Bangladesh		
	Dr. Z N Tahmida Begum Associete Professor Department of Botany, University of Dhaka, Dhaka, Bangladesh		
	Dr. Nasrullah Assistant Professor Department of Botany, University of Malakand, Pakistan		
	Dr. Manzoor Hussain (PhD) Professor Department of Botany, Hazara University, Mansehra, Khyber, Pakhtunkhwa, Pakistan		
	Weili Yang Professor Department of Plant Biology, Michigan State University, USA		
	Chenping Xu Assistant Professor Department of Plant Biology and Pathology, Rutgers University, USA		
	Dr. Phil Harris Assistant Professor Department of Plant Sciences, School of Science and The Environment, Coventry University, UK		
	Catherine Hyland Assistant Professor Department of Annals of Botany, Department of Plant Sciences, University of Oxford, South Parks Road Oxford, UK		

Dr. Tarek Kapiel Assistant Professor Plant Biotechnology at Biology Department, Faculty of Sciences, Al-Baha University, Saudi Arabia
Dr. Tanweer Azam Professor Ambo University, Ethiopia
Siraj Mammo Yimer Professor Ambo University, Ethiopia
Chan Lai Kengm Professor Department of Plant Tissue and Cell Culture Laboratory, University of Science, Malaysia
Dr. Fahrul Zaman Huyop Professor University of Technology, Malaysia
Gurleen Sidhu Professor Plant breeding and Genetics, University of Guelph, Guelph, Canada
Gale G Bozzo Associate Professor Department of Plant Agriculture, University of Guelph, Guelph, Canada
Mohamed Mahgoub Azooz Professor Department of Botany, Faculty of Science, South Valley University, Egypt
Dr. Eman Abdel-Samiaa Ali Hussein Alam Professor Department of Botany, Faculty of Science, Helwan University, Egypt
Ngwengeh Brendaline Beloke Professor University of Buea Cameroon, Cameroon
Akwene Godwill Chenyuei Assistant Professor University of Yaounde Cameroon, Cameroon
Wenjuan Zhang (PhD) Assistant Professor Xian Polytechnic University, China
Dr. Alison Kim Shan Wee Assistant Professor Guangxi University, China
Dr. Nobuhiro Suzuki Website Professor Sophia University, Tokyo, Japan

	Dr. Akira Kawabe Professor Kyoto Sangyo University, Japan
	John Baling Fom Professor University of Jos Nigeria, Nigeria
	Chinelo Ezeabara Professor Department of Botany, Faculty of Biosciences, Nnamdi Azikiwe University, Awka, Anambra, Nigeria
	Dr. Kenneth Ekwealor (Ph.D) Senior Lecturer Nnamdi Azikiwe University, Awka, Anambra, Nigeria Email: drjcokonkwo@yahoo.com Phone: +2348035414358
B	Saad Farouk Mohamed Hussien (PhD) Associate Professor Agricultural Botany Department Faculty of Agriculture Mansoura university Mansoura Egypt Email: gadalla@mans.edu.eg Phone: 00201001105095
	Yao Saraka Didier Martial (Ph.D) Associate Professor & Head Ufr Sciences Biologiques, University of Peleforo Gon Coulibaly (UPGC), Korhogo, Côte D'ivoire Email: didierys@yahoo.fr Phone: +22504737926
	Minhajur Rahman (MS in Botany) Assistant Professor Department of Botany, University of Chittagong Chittagong, Bangladesh Email: minhaj_bot@cu.ac.bd Phone: +8801819624004
	Ahmed Jibrin Uttu (Ph.D) Associate Professor Federal University Gashua, Nigeria Email: jibuttu@yahoo.com Phone: 08091066456
	Dr. Felix-Gastelum Ruben Professor Autonomous University of Occident, Mexico
	José López-Bucio Professor Michoacan University of San Nicolás de Hidalgo, Mexico
	Chi-Yu Chen Associate Professor National Chung-Hsing University, Taiwan
	Dr. Biing T Guan Associate Professor National Taiwan University, Taiwan

	Bhisma Murti Professor Sebelas Maret University, Indonesia
	Dr. Suardi Abang Abang Professor University of Jakarta Indonesia, Indonesia
	Dr. Emmie M Cabanlit Associate Professor University of Southeastern, Philippines
	Dr. Pablito Macapugay Magdalit Professor College of Agriculture, University Philippines, Philippines
	Dr. Langa Tembo Professor Department of Plant Science, University of Zambia, Lusaka, Zambia
	Christopher Phiri Professor Department of Plant Science, University of Zambia, Lusaka, Zambia
	Rlc Wijesundera Associate Professor Department of Plant Sciences, Faculty of Science, University of Colombo, Colombo, Sri Lanka
	Therese Lakshmi Shamala Tirimanne Associate Professor Department of Plant Sciences, University of Colombo, Sri Lanka
	Dr. Nghia Thi Ai Nguyen Professor Vietnam National University of Agriculture, Vietnam
	Van Tuan Tran Professor Vietnam National University, Hanoi, Vietnam
	Dr. Ir Sim Kok Swee Professor National University of Singapore, Singapore
	Dr. Gan-Moog Chow Associate Professor National University of Singapore, Republic of Singapore, Singapore
<b>.</b>	Radheshyam Chavan (Ph.d, M.Sc.) Associate Professor Department of Toshniwal Arts, Commerce and Science College, Sengaon District Hingoli, Maharashtra, India Email: rtcbotany@gmail.com Phone: 08275949170

	Dr. P. Mehalingam (Ph.D) Assistant Professor Department of Botany (DST-FIST Sponsored) V.H.N. Senthikumara Nadar College (An Autonomous Institution Affiliated to Madurai Kamaraj University, Madurai) Virudhunagar, Tamil Nadu, India Email: mehalingamp@yahoo.co.in
	Kaptain Kishor Bajpayee (Ph.D.) Associate Professor Center for Research in Ethno & Medicobotany, Dr. R. M. L. Degree College (C.S.J.M. UNIVERSITY ) Allipur. Hardoi, India Email: drkkb94@gmail.com
	Dr Jithesh M (PhD) Professor & Head Department of Kayachikitsa & PG Studies in Manas roga Vaidyaratnam PS Varier Ayurveda College, Kottakkal Kerala, India Email: drjitheshm@gmail.com
	Dr. Sr. M. Arul Sheeba Rani (P.hD) Assistant Professor Department of botany Nirmala College for Women Red Fields Coimbatore TamilNadu India Email: sheebam582@yahoo.com Phone: 9600775537
F	Ramarajan S (M.Sc., M.Phil., Ph.D) Assistant Professor Researcher Survey Medicinal Plant Unit [Central Council for Research in Siddha] Govt. Siddha Medical College Campus, Tamil Nadu, India Email: sramabio@gmail.com Phone: 9025935688
	Dr. Sapan Patel (Ph.D) Assistant Professor School of Studies in Botany, Jiwaji University, Gwalior, Madhya Pradesh, India Email: sapanpatel79@gmil.com Phone: 9425068613
	Dr. Debabrata Das (Ph.D) Associate Professor Department of Botany, Lalgarh Govt. College, Jhargram, West Bengal, India Email: debabratlalgarh@gmail.com Phone: 9800301026
	Dr. Praveen Dhar T (Ph.D. (Botany)) Assistant Professor Department of Botany, St. Stephen's College, Pathanapuram, Kollam, Kerala, India Email: dharpraveent@gmail.com Phone: +919446170833
A	Suchita Sinha (Ph.D) Associate Professor and Head of the Department Department of Botany, Lady Brabourne College, Kolkata, West Bengal, India Email: suchita1sinha@yahoo.co.in Phone: +919433122420
18	Dr Janhavi Ashish Arekar (M. Sc. Botany, Ph. D. Botany) Associate Editor Department of Botany Smt. Devkiba Mohansinhji College of Commerce and Science, Silvassa, Dadara and Nagar Haveli, India Email: janhaviashisharekar@gmail.com Phone: 7874182182

	Dr. M. Mathiyazhagan (M.Sc, Ph.D) Associate Professor School of Basic & Applied Sciences Apex Professional University Pasighat, Arunachal Pradesh, India Email: mathibdu@gmail.com Phone: 9751931230
Q	Dr. Aparna Amit Saraf (PhD (Plant Physiology and Biochemistry)) Associate Professor Department of Botany The Institute of Science, Mumbai, Maharashtra, India Email: draparnasaraf@yahoo.co.in Phone: 9869357636
	Hemantkumar Thakur (M.Sc. Ph.D.) Assistant Professor Post Graduate & Research Center of Botany Gokhale Education Society H.P.T. Arts & R.Y.K. Science College Prin. T. A. Kulkarni Vidyanagar Nasik, Maharashtra India Email: hemant13570@gmail.com Phone: 9767199633
2	Dr. Beena Kumari (M.Sc., Ph.D., LL.B.) Associate Professor Department of Botany, Hindu College Moradabad (Affiliation MJP Rohilkhand University, Bareilly), Utttar Pradesh, India Email: beenakumari.botany@gmail.com Phone: 9412143577
	Dr. Alok Ranjan Sahu (M.Sc, M.Phil., Ph.D) Principal Saraswati Degree Science College, Near Petrol Pump, Kesinga Road, Bhawanipatna, Odisha, India Email: alok.btgene@gmail.com Phone: +919692895348
•	Dr. G. Manikandan (M.S., PhD) Assistant Professor Department of Botany Sri Kaliswari College Sivakasi, Tamil Nadu, India Email: rgmani.19@gmail.com Phone: 9585164619
JETENORA SAMPEDMA	Dr. Jeetendra Sainkhediya (PH.D.,M.Phil) Assistant Professor Department of Botany Govt.PG College Sendhwa, Barwani Madhya Pradesh, India Email: jeetu.sainkheidya@gmail.com Phone: 9826613120
	Purshotam Singh (Ph.D) Associate Professor Division of Agronomy, SKUAST-K, Shalimar, Srinagar, Kashmir, Jammu and Kashmir, India Email: drpurshotam@gmail.com Phone: 9419057547
	Dr. Lily Trivedi (Ph.D(BOTANY)) Associate Professor Jayoti Vidyapeeth Women's University, Vedaant Gyan Valley,Village-Jharna, Mahala Jobner Link Road, Jaipur Ajmer Express Way, Rajasthan INDIA Email: drlilytrivedi@jvwu.ac.in Phone: 9460587924
	Dr. Praveen Dhar T (M.Sc ( Botany) MPhil( Botany) MEd., MPhil( Education) M.A( English) MA ( History) Ph.D ( Botany)) Assistant Professor Department of Botany, St.Stephens College, Pathanapuram, Kollam Kerala, India Email: dharpraveent@yahoo.com Phone: 9446170833

	Anitha. T (M.Sc.,B.Ed.,Ph.D.,PGDCA) Assistant Professor Department of Botany, Nirmala College for Women Coimbatore Tamilnadu India Email: tanitha101982@yahoo.com Phone: 919566915133
2	Dr Sheeja T Tharakan (PhD) Assistant Professor Department of Botany Vimala College (Autonomous) Thrissur Kerala India Email: sheejatharakan@gmail.com Phone: 9447991558
	Dr. Janhavi Ashish Arekar (M. Sc. Botany, Ph. D. Botany) Assistant Professor Department of Botany, Smt. Devkiba Mohansinhji Chauhan College of Commerce and Science, Silvassa, Dadara and Nagar Haveli India Email: janhaviashisharekar@gmail.com Phone: 7874182182
	Dr. Shailesh Kumar (Ph.D.) Assistant Professor & Scientist Department of Botany & Plant Physiology Faculty of Basic Sciences & Humanities Dr. Rajendra Prasad Central Agricultural University, PUSA, Samastipur, Bihar, India Email: shailesh_agri@yahoo.com Phone: 9431013932
•	Dr Praveen Dhar T (MSc(Botany) MPhil( Botany) MEd., MPhil(Education) MA. English., MA History., PhD(Botany)) Assistant Professor Department of Botany, StStephen's College, Pathanapuram., Kollam, Kerala, India Email: dharpraveent@gmail.com Phone: 9446170833
•	Dr. Abhijeet Rajaram Kasarkar (MSc, PhD) Assistant professor Department of Botany, Vivekanand College, Kolhapur, Maharashtra Email: abhikasarkar@rediffmail.com Phone: 9420494379
•	Anand Anna Waghmare (M.Sc.,Ph.D.) Assistant professor Toshniwal College, Department of Botany and Biotechnology At- Sengaon, DistHingoli Maharashtra, India Email: anandwaghmare90@gmail.com Phone: 7030245018
•	Dr. Varsha Dinkarrao Hutke (M.Sc., Ph.D. Botany) Assistant Professor Department of Botany, Government Vidarbha Institute of Science & Humanities, Amravati, Maharashtra, India Email: vdhutke@gmail.com Phone: 09421789052
Ş	Dr. Jai Knox (Ph.D) Assistant Professor Department of Botany, Wilson College, Mumbai, Maharashtra, India Email: drjaiknox@gmail.com Phone: 9920081094
	Rp Singh (Ph.D) Assistant Professor Department of Botany, DDU Gorakhpur University Gorakhpur, Uttar Pradesh, India Email: ravinder.20033@gmail.com Phone: 9811426055

	Ajeet Singh (Ph.D) Assistant Editor Department of Botany and Microbiology, Gurukul Kangri University, Haridwar, Uttarakhand, India Email: nikhilgupta321@gmail.com Phone: 918791539165
	Dr. Sanjay Kumar Pandey (M.Sc., Ph.D) Assistant Professor of Botany Department of Botany, S M P Government Degree College, Ballia, Uttar Pradesh, India Email: drskp27@gmail.com Phone: 09415837498
	Dr. Arijit Sinhababu (Ph.D.) Assistant Professor Department of Botany, Bankura Christian College, Bankura, West Bengal, India Email: arijitsinhababu@rediffmail.com
	T. Janaki (M.Sc., (Bot), M.Sc., (Micro), B.Ed., M.Phil, (Bot) Ph.D., (Bot)) Assistant Professor Department of Botany, KMCPGS, Lawspet, Puducherry, Tamil Nadu, India Email: janakishaila@gmail.com
	Dr. Mangesh Jagatrao Dagawal (PhD) Head, Department of Botany Smt. Radhabai Sarda Arts, Commerce & Science College, Anjangoan Surji, Dist. Amravati (MS), India Email: mdagawal@gmail.com Phone: 09326827719
	Dr. Smruti Sohani (PhD) Associate Professor Institute of Agriculture Science SAGE University, Indore (M.P), India Email: smrutisohani@gmail.com Phone: 7777880511
8	Dr. Umesh Bhauraoji Kakde (PhD) Associate Professor Botany at The Institute of Science, Mumbai, India Email: drumeshkakde@gmail.com Phone: 9869353455
	Dr. A. S. Jondhale (PhD) Head and Assistant Professor M.J.M. Arts, Commerce and Science, College At/Po. Karanjali, Tal. Peth, Dist. Nashik, Maharashtra State, India Email: avinashjondhale51@gmail.com Phone: 08454845351
	Dr. Said Hassan (PhD) Assistant Professor Bacha Khan College, Peshawar, Charsadda, Khyber Pakhtunkhwa, Pakistan Email: saidhassan15@yahoo.com Phone: +00923459151715
	Dr. Shahdab Hussain (PhD) Assistant Professor Department of Botany, Sangam University, Bhilwara Rajasthan India Email: drshahdabhussain@yahoo.com Phone: 8233152670

	Dr. K. Rajkumar (PhD) Assistant Professor Department of Botany, Laxminarayana Arts and Science College for Women, Dharmapuri, Periyar University, Salem, India. Email: krajkumar2000@gmail.com Phone: +918489570143			
•	Dr. Rania Ibrahim Mohammad Almoselhy (PhD) Associate Professor Oils and Fats Laboratory, Food Technology Research Institute (FTRI), Agricultural Research Center (ARC) - Giza - Egypt Email: rania_almoselhy@outlook.com Phone: 002+01092497977			
	Dr. V. Kadirvelmurugan (PhD) Assistant Professor PG & Research Department of Botany, Padmavani Arts and Science College for Women, Opp. Periyar University, Salem, Tamil Nadu, India Email: v.kathirvelmurugan@gmail.com Phone: +919488061705			
	Dr. Jatinder Singh (PhD) Dean Faculty of Agriculture, Sri Guru Granth Sahib World University, Fatehgarh Sahib, Punjab, India Email: jatinder.19305@lpu.co.in Phone: +919876268247			
	Dr. Pranabesh Ghosh (PhD) Assistant Professor School of Bio Science, Seacom Skills University, Santiniketan, Bolpur, Birbhum, West Bengal, India Email: doctorpranabeshghosh@gmail.com Phone: +919339522104			
	Tamer Mansour (PhD) Assistant Professor Department of Agricultural Economic, National Research Centre, Cairo, Egypt Email: tamer_baz@yahoo.com			
	Palvan Kalandarov Professor Department of Automation and Control of Technological Processes, Tashkent Institute of Irrigation and Agricultural Mechanization Engineers, Tashkent, Uzbekistan Email: eest_uz@mail.ru Phone: +998935552552			
2	Rashmi Misra Assistant Professor Food, Nutrition and Dietetics (FND) Department, Faculty of Agriculture (FOAG) in Sri Sri University, Cuttack, Odisha, India Email: rasmi.minu1@gmail.com Phone: 8249832027			
	Anupam Dakua (PhD) Assistant Professor Department of Extension Education, Faculty of Agriculture (FOAG), Sri Sri University, Cuttack, Odisha, India Email: anupamdakua2@gmail.com Phone: 7309665143			
	M. Cuneyt Bagdatli (PhD) Associate Professor Department of Biosystem Engineering, Faculty of Engineering and Architecture, Nevsehir Haci Bektas Veli University, Nevsehir, Turkey Email: cuneytbagdatli@gmail.com Phone: +903842281000			

	Lonel Bondoc (PhD) Associate Professor Department of Public Health, Faculty of Veterinary Medicine Iasi, University of Agricultural Sciences and Veterinary Medicine Iasi, Romania Email: bondoc_mv@yahoo.com	
R.	Dr. Abdelhak Rhouma Lecture Department of Plant Protection and Environmental Health (Phytopathology), Higher Agronomic Institute of Chott Mariem Sousse, University of Sousse, Tunisia Email: rhouma.abdelhak@gmail.com Phone: 21650829121	
	Darwin H Pangaribuan (PhD) Associate Professor Faculty of Agriculture, University of Lampung, Indonesia Email: darwin.pangaribuan@fp.unila.ac.id Phone: +6282183283777	
	Dr. Mohammad Asadi Assistant Professor Department of Plant Protection, University of Mohaghegh Ardabili, Ardabil, Iran Email: assadi20@gmail.com	
	Dr. S. Dineshkumar Assistant Professor Department of Agricultural Extension, Thanthai Roever Institute of Agriculture and Rural Development, Valikandapuram, Perambalur District, Tamil Nadu, India Email: dinezselva@gmail.com Phone: +916380272599	
	Dr. P. Jaisankar Assistant Professor Department of Horticulture, Thanthai Roever Institute of Agriculture and Rural Development (TRIARD), Perambalur, Tamil Nadu, India Email: sankarjai03@gmail.com Phone: 9688860521	
	R. Karthikeyan (M.Pharm., Ph.D.) Associate Professor Department of Pharmacognosy (Medicinal Botany), Vignan Pharmacy College, Vadlamudi, Andhra Pradesh, India Email: rkcognosy@gmail.com Phone: 9966847127	
C. VI	Dr. Khongdet Phasinam Assistant Professor Department of Faculty of Food and Agricultural Technology, Pibulsongkram Rajabhat University, Thailand Email: phasinam@psru.ac.th	
Associate Editors		
	Dr. Souvik Tewari (M.Sc., Ph.D.) Assistant Professor Department of Food and Nutrition, Swami Vivekananda University, Barrackpore, West Bengal, India Email: souviktewari@gmail.com Phone: 9002435977 ORCID ID: https://orcid.org/0000-0002-1463-2290	

### Vol. 5, Issue 1, Part B (2023)

S. No.	Title and Authors Name
1	Precision agriculture: Disruption and transformation of the agriculture and food industry
	Charles McMillan
	DOI: https://doi.org/10.33545/2664844X.2023.v5.i1b.127
	Int. J. Agric. Food Sci., 2023; 5(1): 101-106
	Abstract   Download   Country: Canada   File Size: (775 KB)   60 Views 17 Downloads
2	Social economic factors influencing adoption of non-farm poverty coping strategies in Kuje area council, Abuja, Nigeria
	Callister Amina Ekele, Samson Olayemi Sennuga, Joseph Bamidele, Funso Omolayo Alabuja and Bankole Osho-Lagunju
	DOI: https://doi.org/10.33545/2664844X.2023.v5.i1b.129
	Int. J. Agric. Food Sci., 2023; 5(1): 107-116
	Abstract   Download   Country: Nigeria   File Size: (733 KB)   55 Views 15 Downloads
3	Insects pest repellent, essential oils, is can be an efficacious alternative to synthetic pesticides
	Mubarak Abdelrahman Salim Eisa, Olha Matsera and Ľudovít Cagáň
	DOI: https://doi.org/10.33545/2664844X.2023.v5.i1b.130
	Int. J. Agric. Food Sci., 2023; 5(1): 117-125
	Abstract   Download   Country: Slovakia   File Size: (1067 KB)   71 Views 32 Downloads
4	Influence of electrical process parameters to inactivate microorganisms in orange juice by PEF technology
	S Krishnaveni
	DOI: https://doi.org/10.33545/2664844X.2023.v5.i1b.131
	Int. J. Agric. Food Sci., 2023; 5(1): 126-132
	Abstract   Download   Country: India   File Size: (1052 KB)   52 Views 26 Downloads
5	India's agriculture: Issues and priorities
	Dr. Nazeerudin and Dr. BM Rajani Kanth
	DOI: https://doi.org/10.33545/2664844X.2023.v5.i1b.132
	Int. J. Agric. Food Sci., 2023; 5(1): 133-136
	Abstract   Download   Country: India   File Size: (720 KB)   39 Views 10 Downloads
6	Assessment of climate variability and effective coping strategies used by rice farmers in Abuja, Nigeria
	Cecilia Ijachi, Samson Olayemi Sennuga, Osho-Lagunju Bankole, Emeka Franklin Okpala and Timipre Joseph Preyor
	DOI: https://doi.org/10.33545/2664844X.2023.v5.i1b.133
	Int. J. Agric. Food Sci., 2023; 5(1): 137-143
	Abstract   Download   Country: Nigeria   File Size: (766 KB)   46 Views 22 Downloads
7	Effect of diet on human gut health: A reviewEffect of diet on human gut health: A review
	Payel Kumar Roy, Anup Ghosal, Titlee Majumder and Swastika Pradhan
	DOI: https://doi.org/10.33545/2664844X.2023.v5.i1b.134
	Int. J. Agric. Food Sci., 2023; 5(1): 144-146
	Abstract   Download   Country: India   File Size: (593 KB)   180 Views 39 Downloads
8	Recent developments in ready-to-eat and ready-to-cook foods: An overview
	Ushas Mathew and Dr. Priyanka Sharma
	DOI: https://doi.org/10.33545/2664844X.2023.v5.i1b.135
	Int. J. Agric. Food Sci., 2023; 5(1): 147-152
	Abstract   Download   Country: India   File Size: (637 KB)   28 Views 11 Downloads



ISSN Print: 2664-844X ISSN Online: 2664-8458 Impact Factor: RJIF 5.6 IJAFS 2023; 5(1): 117-125 www.agriculturaljournals.com Received: 06-10-2022 Accepted: 13-11-2022

#### Mubarak Abdelrahman Salim Eisa

 <sup>1</sup>Institute of Agronomical Sciences, Faculty of Agrobiology and Food Resources, Slovak University of Agriculture Nitra, Tr. A. Hlinku 2, 949 76, Nitra, Slovakia
 <sup>2</sup>I Department of Plant Protection, University of Zalingei in Sudan, Faculty of Agriculture, Sudan

#### Olha Matsera

Institute of Agronomical Sciences, Faculty of Agrobiology and Food Resources, Slovak University of Agriculture Nitra, Tr. A. Hlinku 2, 949 76, Nitra, Slovakia

#### Ľudovít Cagáň

Institute of Agronomical Sciences, Faculty of Agrobiology and Food Resources, Slovak University of Agriculture Nitra, Tr. A. Hlinku 2, 949 76, Nitra, Slovakia

#### Corresponding Author: Mubarak Abdelrahman Salim Eisa

 <sup>1</sup>Institute of Agronomical Sciences, Faculty of Agrobiology and Food Resources, Slovak University of Agriculture Nitra, Tr. A.
 Hlinku 2, 949 76, Nitra, Slovakia
 <sup>2</sup>I Department of Plant Protection, University of Zalingei in Sudan, Faculty of Agriculture, Sudan

# Insects pest repellent, essential oils, is can be an efficacious alternative to synthetic pesticides

#### Mubarak Abdelrahman Salim Eisa, Olha Matsera and Ľudovít Cagáň

#### DOI: https://doi.org/10.33545/2664844X.2023.v5.i1b.130

#### Abstract

The aim of this study was to verify the degree of repellent effect of two chemical substances (DEET and 2-undecanone) and three essential oils (EOs), *Allium sativum, Lavandula angustifolia* and *Eucalyptus globulus. Leptinotarsa decemlineata* Say. Were exposed to different concentrations (0.2, 0.4 and 0.6%) in a two-choice olfactometer and (0.02, 0.04 and 0.06 ml/cm<sup>2</sup>) area preference assay. The effect was recorded 15 minutes, in olfactometer and 6-24 hours in area preference test, after the application of the treatments. It was found that *A. sativum, E. globulus*, and *L. angustifolia* had a significant repellent effect. We also found that the repellent effect increased with increasing concentration and time. An olfactometer and area preference assay achieved the highest repellency index (%) from (A. *sativum, E. globulus, L. angustifolia*, deet, and 2-undecanone), indicating RI 80% (15mins) and RI 93% at 6-24 hours in concentration (0.6%, 0.06 ml/cm<sup>2</sup>). The present results show that the tested oils have high activity against *L. decemlineata*. We concluded that the EOs may have potential as an alternative to chemical control, all these efficient EOs could be used as effective biocontrol agents against various field pests.

Keywords: Repellent, olfactometer, essential oils, synthetic pesticides, L. decemlineata

#### Introduction

The Colorado potato beetle (Leptinotarsa decemlineata Say) is the most important pest of potato (FAO STAT, 2020)<sup>[9]</sup>. It is widespread in North America, Europe, and Asia, covering about 16 million km2, and continues to spread (James, 2011)<sup>[20]</sup>. In the 20th century, this pest became a major problem throughout Europe, Asia, and China (Oerke, 2006) [27]. Defoliation can reduce tuber yield by, more than 50% (James, 2011)<sup>[20]</sup>. The first recorded case of plant protection by chemical insecticide was found in the 1950s after the application of DDT (James 2011) [20]. Over time, CPB developed resistance to many insecticides which were initially effective (FAO STAT, 2020)<sup>[9]</sup>. Up to day, more than 300 cases of L. decemlineata resistance to 56 insecticidal agents have been detected (FAO STAT, 2020)<sup>[9]</sup>. In addition, different alternative chemical control methods have been introduced since the 19th century that have minimized CPB infestations. Crop rotation, trap crops, and other agrotechnical practices have been recommended to farmers (Hin, 2009) <sup>[14]</sup>. It has been concluded that the only two reliable methods are hand picking and mating with green. Hand picking, especially before mating, was found to be very effective but impractical on a larger scale. Therefore, most alternative methods for CPB management have failed, and it's high time to look for more economical and sustainable means (Isman, 2006)<sup>[15]</sup>.

EOs can contain many terpenes and low molecular weight phenolic substances and are easily extracted from plant material by steam distillation (Regnault-Roger, 2008) <sup>[31]</sup>. Studies in several countries have confirmed that some plant essential oils repel insect pests and used insecticidal activity on certain pests upon contact or by fumigation (Regnault-Roger, 2008 & Mukarram *et al.*, 2021a) <sup>[31, 26]</sup>. Several commercial bioinsecticides are based on plant extracts (essential oils) or their chemical compositions in many major agricultural regions, including: Europe, USA, China, and Latin America (Isman, 2017) <sup>[16]</sup>. The study literature reports that the plant species with insect repellent activities and their active ingredients have been published by (Isman & Machal 2006; Khallaayoune *et al.*, 2009; González-Coloma *et al.*, 2010 & Regnault-Roger 2013)<sup>[18, 22, 12, 32]</sup>, includes Aartemisia *vulgaris* L. (Thujone,

cineole), Cinnamomum camphora (L.) Presl (cinnamaldehyde), Curcuma longa L. (turmerone), Eucalyptus globulus Labill, Myrtus communis L. and Rosmarinus officinalis L. (cineoles), Juniperus virginiana L. ( $\alpha$  and  $\beta$  pinene, methyl-eugenol), Lavandula angustifolia Mill, (linalool, lynalyl acetate), Litsea cubeta Pers., and Cymbopogon species (citral, citronellal, citronellol), Melaleuca leucaden-dron L. (terpineol, y-terpinene), Mentha pulegium L. (pulegone), Mentha piperita L. (menthone, menthol), Nepeta cataria L. (nepetalactone), Pelargo-nium sp. (Geraniol), Syzygium aromaticum L. (eugenol), Thymus sp. And Origanum vulgare L. (thymol, carvacrol, p-cymene).

In a laboratory investigation, the essential oils of Allium sativum Linnaeus, 1793 showed insecticidal activities on different Coleoptera pests (Abdalla et al., 2017)<sup>[1].</sup> Garlic extract had effective repellent activity against Tribolium castaneum (Herbst, 1797) (Jahromi et al., 2012) <sup>[19]</sup>. The major chemical compositions of eucalyptus oils are 1, 8cincole and  $\alpha$ -pinene or 1, 8-cincole and linalool (Boukhatem et al., 2020)<sup>[3]</sup>. The essential oil of Allium sativum Linnaeus, 1793, comprise sulphur-containing organic molecules, mainly diallyl disulfide, allyl propyl disulfide, allyl sulfoxide, and allicin. The activity of diallyl disulfide as a fumigant against many insects and pathogens was qualified by Chiam et al., (1999) [5]. Various essential oils are used in registered commercial biopesticides, especially in developed countries. Among these products, garlic oil is the most commonly used (Regnault et al., 2012) <sup>[30]</sup>. The most effective and well-known insect repellents currently on the market are DEET (N, N-diethyl-3methylbenzamide) and 2-undecanone (Maia, & Moore, 2011) [24]. DEET, an active ingredient used worldwide since 1946, is a highly effective repellent for a variety of insect species (Maia, & Moore, 2011)<sup>[24]</sup>. 2-undecanone (methyl nonyl ketone), a natural non-toxic insect repellent compound, has been found in palm kernel oil and soybean oil (Sanghong *et al.*, 2015)<sup>[33]</sup>.

Considering the needs for sustainable and environmentally friendly pesticides and the efficacy of EOs. The aim of our study was to investigate the repellency of *A. sativum, L. angustifolia* and *E. globulus* EO as plant secondary metabolites against Colorado potato beetle under laboratory conditions.

#### Materials and Methods

#### **Basic experiment information**

This study was carried out at the Laboratory of Entomology, Faculty of Agrobiology and Food Resources, Slovak University of Agriculture in Nitra. Laboratory investigations were divided into two experiments. The experiment included "two-choice olfactometer" repellency and Area preference assay with eight EOs, two chemicals against the *L. decemlineata*. The study was carried out under the laboratory conditions at the temperature of  $20 \pm 1$  °C, humidity  $50 \pm 1\%$ , and /light/dark 16:08/ h. **Insects used:** Adults of the L. *decemlineata* were collected from a potato culture at a local field in Nitra (Slovakia)  $48^{\circ}18'16.7"N$   $18^{\circ}05'41.3"E$  in August-September 2021. Nutrients were potato tubers as adult foods. Approximately 1000 adults were incubated at  $20 \pm 1$  °C and 50% relative humidity (RH) under a long day (16/8 h) photoperiod in plastic boxes (74 cm x 52 cm x 28 cm). Adults of both sexes of the approximately same age were used in the experiments.

#### Essential oils and chemical substances used

Essential oils were from plant species *A. sativum*, *L. angustifolia* and *E. globulus*. The most important chemicals in *A. sativum* EO were diallyl disulphide, diallyl trisulphide, and diallyl sulphide, in the case of *L. angustifolia* they were citral, coumarin, eugenol, geraniol, limonene, linalool, in EO from *E. globulus* they were 1,8 cineole, dipentene, alpha phellandrene, beta pinene. Commercial chemical substances were purchased from Sigma-Aldrich (DEET (N, N-diethyl-3-methylbenzamide) at concentration 97%. 2-Undecanone (methyl nonyl ketone) in concentration 99%. According to the website of this company and Fusková, & Cagáň, (2021) [10].

(https://www.mysticmomentsuk.com/collections/essentialoils?grid\_list=grid-view).

Table 1: Dosage used in laboratory experiment

EOs/Dose (µl)	Dose (ml)	Solvent (acetone)/ ml	Concentration%
20	0.02	10	0.2
40	0.04	10	0.4
60	0.06	10	0.6
			>1 1000/

V/V% = [(Volume of solute)/(Volume of solution)] x 100%

# Application of essential oils in two-choice olfactometer test

The experiments were conducted using a Y-tubeolfactometer. A 0.2%, 0.4% and 0.6% tested essential oils of each solution was dosed on a piece of filter paper (No. 2,  $10\times20$ mm), odour sources were placed in the treatment arm, and a filter paper treated with 10 µl of acetone was placed in the control side. Five replicates were used for each concentration%. Each replicate consisted of 5 responding CPB adults were leased individually into the olfactometer using flexible forceps. The measurement started after 15 minutes. The choices of the CPB were recorded. The calculated repellency index was % RI =  $(1 - (\%T /\%C)) \times$ 100, where % T is the percentage of insects on the treated arm and% C is the percentage of individuals on the control arm.

#### Area preference assay

The repulsive effect was determined by the area preference method on filter paper as described by (Abdel-Tawab, 2016) <sup>[2]</sup>. Filter paper (Whatman N°1) with a diameter of 9 cm was cut into two halves, and 10  $\mu$ l of each concentration (0.02, 0.04, and 0.06 ml/cm<sup>2</sup>) of treated Eos was applied separately to one half of the filter paper using a pipette. The second half (control) was treated with 10  $\mu$ l of the solvent (acetone).

Both halves of filter paper were allowed to dry at room temperature for 10 minutes. The test insects (five adults) were released in the center of each filter paper and the Petri dish was immediately covered. Each treatment was repeated three times. The average duration of a repetition was 6 and 24 hours. The coverings of the Petri dishes were ventilated through tiny-holes whose diameter was tiny-enough to prevent insects from escaping. Petri dishes were labeled to prevent mixing of treated and untreated sides. The repellency percent (PR%) of the treatment oils was calculated using the following formula: The calculated repellency index was % RI =  $(1 - (\%T /\%C)) \times 100$ , where%T is the percentage of insects on the treated arm and % C is the percentage of individuals on the control arm.

Facto	r A: Concentration,% and ml/cm <sup>2</sup>	Factor B: Time after treatment				Factor C – EOs for treatments		
1.	0.2	Olfactometer Area preference		1.	E. globulus			
2.	0.4	Minutes Hours		ours	2.	L. angustifolia		
3.	0.6	1.	15	1.	6	3.	A. sativum	
//	//	//	//	2.	24	4.	Deet	
//	//	//	//	//	//	5.	2-Undecanone	

Table 3: Chemical constituents (%) of A. sativum, E. globulus, and L. angustifolia essential oils included in repellency bioassays.

Common da		<b>Relative amount%</b>	
Compounds	A. sativum	E. globulus	L. angustifolia
Limonene	-	≤28.75	≤0.74
Linalool	-	≤1.66	≤35.75
Citral	-	≤28.53	≤0.04
Eugenol	-	≤0.14	≤0.00
Methyl allyl sulfide	≤2.39	-	-
Dimethyl disulfide	≤0.543	-	-
Diallyl sulfide	≤5.283	-	-
Methyl allyl disulfide	≤11.293	-	-
Dimethyl trisulfide	≤0.628	-	-
Diallyl disulfide	≤37.231	-	-
Methyl allyl trisulfide	≤8.338	-	-
Diallyl trisulfide	≤18.287	-	-
Diallyl tetrasulfide	≤3.819	-	-
Geraniol	-	≤6.43	≤0.66
Citronellol	-	≤0.67	≤0.00

According to Fusková, & Cagáň, (2021)<sup>[10]</sup> and the web page of this company (https://www.mysticmomentsuk.com/collections/essential-oils?grid\_list=grid-view)

#### Results

**Two-choice olfactometer test:** All of the investigated plant essential oils *A. sativum*, *E. globulus*, *L. angustifolia* essential oil and two Deet and 2-Undecanone against *L. decemlineata* at all higher of the tested concentrations 0.6% caused a repellency index% higher a 80% (Table 5). On all 15 minutes of the investigation, the highest RI% rate of the *L. angustifolia* adults was observed at the highest concentration 0.6% with an *A. sativum*, *L. angustifolia* and

2-Undecanone.On the other hand, the lowest concentration 0.2% was observed the lowest repellency index 20% at all treated substances. The average repellency activity were increases with increasing the concentration and time 0.2% (0.7), 0.4% (0.5) and 0.6% (0.3) (Table 4). The average repellency activity was observed at the all concentrations and times, it was as follows: A "2-Undecanone (0.2), *A. sativum* (0.3), *L. angustifolia* (0.3), Deet (0.3) and *E. globulus* (0.4)" (Table 4).

**Table 4:** The average amount of *L. decemlineata* through experiment depending on the 1) concentrations%, (2), time per minutes (3), treated EOs and chemicals after application and (4) overall average number of insects in treated side.

(1) Concentration % 0.2	(4) Average number of insects/concentration 0.7	(2) Time after treatment, min	(4) Average number of insects/min	(3) EOs and chemicals	(4) Average number of insects/ EOs and chemicals
0.4	0.5	15	1.5	A. sativum	0.3
0.6	0.3	//	//	E. globulus	0.4
//	//	//	//	L. angustifolia	0.3
//	//	//	//	DEET	0.3
//	//	//	//	2-Undecanone	0.2

Concentrations %, (2), time per minutes (3), treated EOs and chemicals after application and (4) overall average number of insects in treated side.

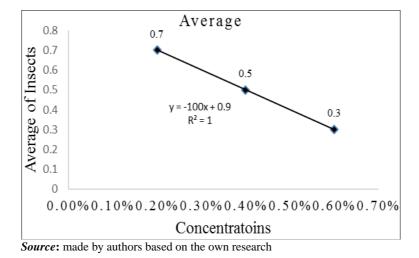


Fig 1: The correlation field between average amount of L. decemlineata (X) and concentration levels of all EOs (Y).

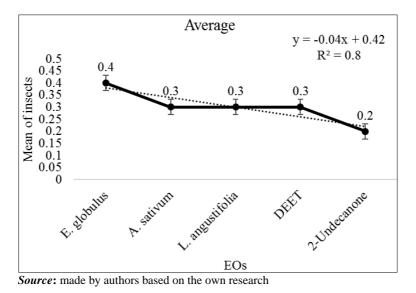


Fig 2: The correlation field between average amount of L. decemlineata (X) and overall treated EOs (Y).

Table 5: The average repellency effect of the chemicals and EOs to the adults of Colorado potato beetle, *Leptinotarsa decemlineata*. Therepellency was based on two-choice olfactometer test. Five adults were included to each two-choice olfactometer test. Five replications were<br/>done for each concentrations (0.02, 0.04 and 0.06%). For each replication duration was 15 minutes. Standard deviation SD ±, Datavariation,% and the calculated repellency index was % RI =  $(1 - (\%T/\%C)) \times 100$ , where % T is the percentage of insects on the treated arm<br/>and % C is the percentage of individuals on the control arm.

Q	Т	Variation indexes				DIA
Concentration,%	Time after, min	Average	Standard deviation, SD	Data variation,%	Control	RI,%
		A. sati	vum			
0.2	15	0.8	0.5	1.3	1	20
0.4	15	0.4	0.5	2.5	3	60
0.6	15	0.2	0.4	4.3	4	80
			E. globulus			
0.2	15	0.8	0.7	1.8	1	20
0.4	15	0.8	1.0	2.5	1	20
0.6	15	0.6	0.4	1.5	2	40
			L. angustifolia			
0.2	15	0.8	0.1	0.2	1	20
0.4	15	0.4	0.5	2.5	3	60
0.6	15	0.2	0.4	4.3	4	80
			DEET			
0.2	15	0.6	0.8	2.8	2	40
0.4	15	0.4	0.2	0.9	3	60
0.6	15	0.4	0.5	2.5	3	60
	•		2-Undecanone	•	•	•
0.2	15	0.6	0.8	2.8	2	40
0.4	15	0.4	0.9	4.3	3	60
0.6	15	0.2	0.4	4.3	4	80

# Results of Repellency activity of an area preference assay

The results of repellent activity of *A. sativum, E. globulus, L. angustifolia* (EOs) and two chemical substances deet and 2-undecanone against *L. decemlineata* are summarized in (Table 7 and 8), respectively. All essential oil and the chemicals showed significant repellent activity (RI%) at the concentrations used. An average number of repellency effects was observed between treated and untreated half filter paper disk for the oil formulation (0.2, 0.4, and 0.6 ml/cm2). The repellency index (RI%) was range 73 to 93% after 6 hours and 80 to 93% after 24 hours for all EOs (*A. sativum, E. globulus, L. angustifolia*, deet and 2-undecanone) and concentrations (0.2, 0.4 and 0.6 ml/cm2). (table 6) shows the average number of insects on the treated

side, all essential oils showed mode rate repellency activity lower with an average repellency values of 2.8 at 0.02  $\mu$ l/cm2. The repellency was strongest in the first 24 hours after treatment. This pattern was observed in Table 7 and 8, which show that Eos achieved the highest repellency index (%) using CPB from (A. *sativum*, *E. globulus*, *L. angustifolia*, deet, and 2-undecanone), indicating 93% repellency at 6 and 24 hours in concentration (0.06 ml/cm2). The average repellency activity increased with increasing concentration and time 0.2 (2.8), 0.4 (1.9) and 0.6 ml/cm2 (1.7), (table 6). The average repellency activity was observed at all concentrations and times, and was as follows: A "2-undecanon (0.5), *A. sativum* (0.5), *L. angustifolia* (0.6), *E. globulus* (0.9), and Deet (1.0)" (table 6).

**Table 6:** The average amount of *L. decemlineata* through experiment depending on the (1) concentrations  $ml/cm^2$ , (2), time per hours (3),treated EOs and chemicals after application and (4) overall average number of insects in treated side.

(1) Concentration ml/cm2 0.2	(4) Average number of insects 2.8	(2) Time, hours	Average number of insects per (concentrations and hours)	(4) Average number of insects total time		(4) Average number of insects
0.4	1.9		1.6		A. sativum	0.5
0.6	1.7		1.1 1.0	3.7	E. globulus	0.9
//	//	6	1.2		L. angustifolia	0.6
//	//	24	0.8	2.7	DEET	1.0
//	//		0.7	2.1	2-Undecanone	0.5

Concentrations ml/cm<sup>2</sup>, (2), time per hours (3), treated EOs and chemicals after application and (4) overall average number of insects in treated side.

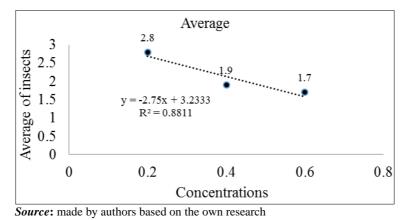


Fig 3: The correlation field between average amount of L. decemlineata (X) and concentration levels of all EOs (Y).

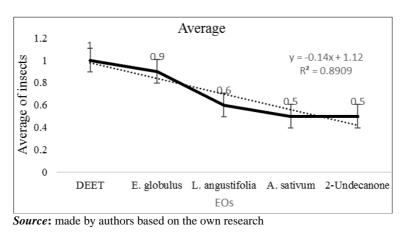


Fig 4: The correlation field between average amount of L. decemlineata (X) and overall treated EOs (Y).

**Table 7:** The average repellent efficacy of the chemicals and of Eos against adults *L. decemlineata* after 6 hours. Repellent efficacy was based on area preference test. Three replicates were used for each concentration (0.02, 0.04, and 0.06 ml/cm<sup>2</sup>). Standard deviation SD  $\pm$ , data

variation,%, and Repellency index was calculated as%  $RI = ((1 - (\% T /\% C)) \times 100)$ , where% T is the percentage of beetles on the treated filter paper half-disk and% C is the percentage of individuals on the control filter paper half-disk in the Petri dish. Five adults were placed in each Petri dish.

Donallant	Concentrations/ ml/cm <sup>2</sup>		Average number of adults counted after 6 hours					
Repellent	Concentrations/ mi/cm <sup>2</sup>	Average	SD	Control	Data variation,%	<b>RI,%</b>		
	0.2	0.7	0.6	4.3	8.7	87		
A. sativum	0.4	0.3	0.6	4.7	17.3	93		
	0.6	0.3	0.6	4.7	17.3	93		
	0.2	1.3	0.6	3.7	4.3	73		
E. globulus	0.4	0.3	0.6	4.7	17.3	93		
	0.6	1.3	2.3	3.7	17.3	73		
	0.2	0.7	1.2	4.3	17.3	87		
L. angustifolia	0.4	0.7	1.2	4.3	17.3	87		
	0.6	0.7	1.2	4.3	17.3	87		
	0.2	1.3	1.2	3.7	8.7	73		
DEET	0.4	1.0	1.0	4.0	10.0	80		
	0.6	0.7	1.2	4.3	17.3	87		
	0.2	0.3	0.6	4.7	17.3	93		
2-Undecanone	0.4	0.7	0.6	4.3	8.7	87		
	0.6	0.3	0.6	4.7	17.3	93		

**Table 8:** The average repellency effect of the chemicals and Eos against adults of *L. decemlineata* after 6 hours. The repellency was based on area preference assay. Three replications were used for each concentrations (0.02, 0.04 and 0.06 ml/cm<sup>2</sup>). Standard deviation SD  $\pm$ , Data variation,% and The repellency index was calculated as % RI = ((1 – (%T/%C)) × 100 where % T is the percentage of beetles on the treated half-disk of filter paper and % C is the percentage of individuals on the control half-disk of filter paper in the Petri dish. Five adults were included in each Petri dish.

Donallant	Concentrations/ ml/cm <sup>2</sup>	Average number of adults counted after 24 hours					
Repellent	Concentrations/ mi/cm <sup>2</sup>	Average	SD	Control	Data variation,%	<b>RI,%</b>	
	0.2	0.3	0.6	4.7	17.3	93	
A. sativum	0.4	0.3	0.6	4.7	17.3	93	
	0.6	0.3	0.6	4.7	17.3	93	
	0.2	1.0	1.0	4.0	10.0	80	
E. globulus	0.4	0.3	0.6	4.7	17.3	93	
	0.6	0.3	0.6	4.7	17.3	93	
	0.2	0.3	0.6	4.7	17.3	93	
L. angustifolia	0.4	0.3	0.6	4.7	17.3	93	
	0.6	0.3	0.6	4.7	17.3	93	
	0.2	1.0	1.0	4.0	10.0	80	
DEET	0.4	0.7	0.6	4.3	8.7	87	
	0.6	0.3	0.6	4.7	17.3	93	
	0.2	0.7	0.6	4.3	8.7	87	
2-Undecanone	0.4	0.3	0.6	4.7	17.3	93	
	0.6	0.3	0.6	4.7	17.3	93	

#### Discussion

Insect repellents are substances that extracted locally to keep insects from flying onto, settling on, or stinging the skin of human or animals. Certain volatile plant compounds and essential oils derived from plants are known to repel various pest species and are considered minimal risk pesticides. The repellency of the essential oils and the two chemicals against adults L. decemlineata is shown in Tables 5, 7, and 8, where the repellency generally increased with increasing concentration. On the other hand, the lowest repellency was observed at the lowest concentrations for all concentrations tested. The highest repellency (93%) of the oils were found at the highest concentrations with the area preference-based test, and the highest repellency rate (80%) of the two-choice odour test was also found at the same highest concentrations. Some study was found the fruits of Melia azedarach showed excellent repellency against many insects as reported by Panji, (1964)<sup>[28]</sup>, who found that a 5% ethanolic extract of Melia azedarach repelled adults Aulacophora foveicollis L. Kebede et al., (2010) [21], found that a 5% ethanolic extract of Melia azedarach repelled at least 30% of Raphidopalpa foveicollis Lucas beetles (1

hour) and a maximum of 65% of beetles (48 hours), while a 10% extract repelled a maximum of 76% of beetles in 48 hours. Melia azedarach oil at 2% concentration provided 95.13%, for 7 hours and 20 minutes, while the 5% oil provided 96.20%, for 8 hours and 20 minutes against Phlebotomus orientalis (vector of visceral leishmaniasis), (Kebede et al., 2010)<sup>[21]</sup>. Our study showed the potential of DEET and 2-undecanone and especially A. sativum, E. globulus, L. angustifolia essential oil against L. decemlineata. In last years, the number of research publications on the use of plant biopesticides as pest control agents in integrated pest management has increased exponentially. In addition, many laboratories worldwide have concentrated studies on essential oils and their constituents to exploit their biopesticides properties (Grumezescu, 2017)<sup>[13]</sup>. However, despite these advances, there are still few commercially available products based on essential plant oils or their isolated components (Dougoud el al., 2019)<sup>[8]</sup>. Recently, the use of repellents has attracted the interest of scientists and the crop protection industry (Isman, 2000)<sup>[17]</sup>. The most promising are DEET and 2-undecanone,

which are already used as ingredients in insect repellents (Witting-Bissinger *et al.*, 2008)<sup>[36]</sup>.

Extracts of *Allium sativum* have considerable acaricidal and insecticidal properties against Coleoptera and Diptera pests (Abdalla *et al.*, 2017) <sup>[1]</sup>. As well as the results in (Plata-Rueda *et al.*, 2017 & Moncada *et al.*, 2021) <sup>[29,25]</sup>. As reported by Fusková, & Cagáň, (2021) <sup>[10]</sup>, who found that the high repellency (90%) against *Tenebrio molitor* and high affinity to *A. obtectus* and *T. confusum*. Strikingly, high efficacy (95%) was observed even at the lowest concentration (0.01%). Our results confirmed high repellency (93% within 6 and 24 hours) against *L. decemlineata*, with the highest concentration (0.06%) based on an area preference test and a two-choice odour test.

The use of *Eucalyptus* EO in our study showed the results of high repellency (93% within 24 hours), with the odor test based on area preference test and two choice, was found in the highest concentration (0.06%). Simillar results were also obtained by (Shahriari *et al.* 2019) <sup>[34]</sup>. *Eucalyptus globulus* EO had a significant effect on *T. confusum* and *A. obtectus*, which was simillar to the repellency previously determined for *E. Kuehniella* (80% within 24 hours).

*L. angustifolia* EO confirmed in our results a high repellency (93% within 6 and 24 hours) against *L. decemlineata*, with the highest concentration (0.06%) based on an area preference test and a two-choice odor test. According to the research of Germinara *et al.*, (2017) <sup>[11]</sup>, the repellent activity of *L. angustifolia* EO seems to be high against all the pests tested (80%). The effect was detectable even at low concentrations, which is consistent with the results obtained for *S. granaries*. Moreover, the repellent effect was also significant, as also confirmed in various studies with different EOs (Chaudhari *et al.*, 2021; Tu *et al.*, 2017& Conboy *et al.*, 2020) <sup>[4,35,6]</sup>. Thus, we can conclude that these EOs may have significant potential against a wide range of pests.

In summary, chemicals pesticides and repellency their kill rapidly target pests and provide highly control when applied. However, their application leaves toxic residues in field crops, soil, and stored grains that are harmful to consumers. Therefore, a new and valuable alternative approach should be found to reduce the use of insecticides in field warehouses and stored grains. One possible method is the encapsulation and emulsification of plant EOs as surfactants in greenhouses (De Oliveira *et al.*, 2019)<sup>[7]</sup>. The second is the direct application of EOs. Both approaches could be powerful tools for integrated management of field and storage pests. However, more research needs to be done in the laboratory and in the field.

#### Conclusions

Novel insect pests repellency of the essential oils in our study was not established on particularly chemicals compositions to essential oils. The tested plant essential oils had the negative impact on L. decemlineata. Our results show that an Eos of A. sativum, E. globulus, and L. angustifolia, and the two chemicals deet and 2-undecanone were most effective against L. decemlineata. We also found that the most effective essential oils still showed elegant repellent effect when mingled to small concentrations. These essential oils can be suggested as adequate biopesticides agents under different controlled environmental conditions.

#### Acknowledgments

This research was financially supported by the Operational Programme Integrated Infrastructure within the project: Sustainable smart farming systems taking into account the future challenges 313011W112, co-financed by the European Regional Development Fund.

#### References

 Abdalla MI, Abdelbagi AO, Hamma AMA, Laing MD. Use of volatile oils of garlic to control the cowpea weevil *Callosobruchus maculatus* (Bruchidae: Coleoptera). Scientific African Journal of Plant Soil. 2017;34:185.

https://doi.org/10.1080/02571862.2016.1225232.

- Abdel-Tawab H, Mossa SA. Green Pesticides: Essential Oils as Biopesticides in Insect-pest Management. Journal of Environmental Science and Technology. 2016;9:354-378. DOI: 10.3923/jest.2016.354.378.
- 3. Boukhatem MN, Boumaiza A, Nada HG, Rajabi M, Mousa SA. *Eucalyptus globulus* Essential Oil as a Natural Food Preservative: Antioxidant, Antibacterial and Antifungal Properties *in Vitro* and in a Real Food Matrix (Orangina Fruit Juice). Apply Science. 2020;10:5581. htStps://doi.org/10.3390/app10165581.
- 4. Chaudhari AK, Singh VK, Kedia A. Essential oils and their bioactive compounds as eco-friendly novel green pesticides for management of storage insect pests: prospects and retrospects. Environmental Science Pollution Resource. 2021;28:18918-18940. https://doi.org/10.1007/s11356-021-12841-w.
- Chiam WY, Huang Y, Chen SX, Ho SH. Toxic and antifeedant effect of allyl disulphide on *Tribolium castaneum* (Coleoptera: Tenebrionidae) and *Sitophilus zeamais* (Coleoptera: Curculionidae). Journal of Economic Entomology. 1999;92(1):239-245. DOI: https://doi.org/10.1093/jee/92.1.239.
- Conboy NJ, McDaniel T, George D. Volatile Organic Compounds as Insect Repellents and Plant Elicitors: an Integrated Pest Management (IPM) Strategy for Glass house Whitefly (*Trialeurodes vaporariorum*). Journal of Chemical Ecology. 2020;46:1090-1104. https://doi.org/10.1007/s10886-020-01229-8.
- De Oliveira JL, Campos VR, Camara MC, Vechia JFD, De Matos STS, De Andrade DJ, *et al.* Hydrogels containing botanicals repellents encapsulated in zein nanoparticles for crop protection. American Chemical Society Appl. Nano Mater. 2019;8:33. https://doi.org/10.1093/nar/gks1065.
- Dougoud J, Toepfer S, Bateman M, Jenner WH. Efficacy of homemade botanical insecticides based on traditional knowledge. A review. In Agronomy for Sustainable Development. 2019;39:1-22. DOI https://doi.org/10.1007/s13593-019-0583.
- FAO. The State of Food and Agriculture, Overcoming water challenges in agriculture; c2020. p. 1564-3352 https://doi.org/10.4060/cb1447en.
- Fusková M, Cagáň Ľ. Utilization of repellents for the control of Western corn rootworm (*Diabrotica virgifera* LeConte, 1868), Journal of Central European Agriculture. 2021;22(2):443-449. Received: January 21, 2021; accepted: March 29, 2021, DOI: /10.5513/JCEA01/22.2.3160.

- 11. Germinara GS, Di Stefano MG, De Acutis L, Pati S, Delfine S, De Cristofaro A, et al. Bioactivities of Lavandula angustifolia essential oil against the stored grain pest Sitophilus granaries. Bull. Insectology. 2017;70:129-139.
- 12. González-Coloma A, Reina M, Díaz CE, Fraga BM. Natural product based biopesticides for insect control. Mander HW, Lu (Eds.), Comprehensive Natural Products II Chemistry and Biology, Elsevier Ltd.; c2010. p. 237-268. https://doi.org/10.1016/B978-008045382-8.00074-5.
- 13. Grumezescu AM. New Pesticides and Soil sensors. Nanotechnology in Agri - Food Industry; c2017. ISBN 978 -0-12-804299-1.
- 14. Hin A. Colorado potato beetle management on potatoes: Current challenges and future prospects. Fruit Vegetable Cereal Science and Biotechnology. 2009;3(1):10-19.

https://doi.org/10.1080/15569543.2018.1554588.

15. Isman MB. Botanical insecticides, deterrents and repellents in modern agriculture and an increasingly regulated world. Annual Review Entomology. 2006;51:45-66. Doi: 10.1146/annurev.ento.51.110104.151146.

- 16. Isman MB. Tak JH. Commercialization of insecticides based on plant essential oils: Past, Present, and Future. In Green pesticides handbook: Essential oils for pest control, Bioscience. Environment & Agriculture Boca 2017;7:27-39. Raton. DOI https://doi.org/10.1201/9781315153131.
- 17. Isman MB. Plant essential oils for pest and diseases management. In Crop Protection. 2000;19:603-8. DOI:doi.org/10.1016/S0261-2194 (00)00079-X.
- 18. Isman MB, Machal CM. Pesticides based on plant traditional essential oils: from practice to commercialization. Rai, M. C. Carpinella (Eds.), Naturally Occurring Bioactive Compouunds, Elsevier; p. 29-44. https://doi.org/10.1016/S1572c2006. 557X(06)03002-9.
- 19. Jahromi GM, Pourmirza AA, Safaralizadeh MH. Repellent effect of sirinol (garlic emulsion) against Lasioderma serricorne (Coleoptera: Anobiidae) and Tribolium castaneum (Coleoptera: Tenebrionidae) by three laboratory methods. African Journal of Biotechnology. 2012;11(2):280-288. DOI: https://doi.org/10.5897/AJB11.2548.
- 20. James C. Global Status of Commercialized Biotech/GM Crops; ISAAA: Ithaca, NY, USA, Acquisition of Agribiotech Applications (ISAAA). 2011;20(50):1-135.
- 21. Kebede Y, Gebre-Michael T, Balkew M. Laboratory and field evaluation of neem (Azadirachta indica A. Juss) and chinaberry (Melia azedarach L.) oils as repellents against Phlebotomus orientalis and P. bergeroti (Diptera: Psychodidae) in Ethiopia. Acta Tropica. 2010;113:145-150. DOI: 10.1016/j.actatropica.2009.10.009.
- 22. Khallaayoune K, Biron JM, Chaoui A, Duvallet G. Efficacy of 1% geraniol (Fulltec <sup>R</sup>) as a tick repellent. 2009;26:223-226. Parasite. http://dx.doi.org/10.1051/parasite/2009163223.
- 23. KOKO. Waraporn Juntarajumnong and Angsumarn Chandrapatya. Repellency, Fumigant and Contact Toxicities of Litsea cubeba (Lour.) persoon against Sitophilus zeamais Motschulsky and Tribolium

castaneum (Herbst). Kasetsart Journal Natural Sciences (Thailand). 2009;43(1):56-63.

- 24. Maia MF, Moore S. Plant based insect repellents: a review of their efficacy, development and testing. In Malaria Journal. 2011;10(1):11-15. DOI 10.1186/1475-2875-10-S1-S11.
- 25. Moncada A, Obed C, Cruz N, Isabel X. Efecto, del-Tiempo, y. La dosis del Allium sativum L. en el Control Biologico del Acanthoscelides Obtectus. Ingeniero Tesis. Facultad de Ingeniería y Arquitectura, Escuela Professional de Ingeniería Ambiental; Universidad César Vallejo: Trujillo, Perú; c2021. p. 60. Available online: https://repositorio.ucv.edu.pe/bitstream/handle/20.500.1

2692/81158/Asencio\_MCO\_Navarro\_CXI-SD.pdf?sequence=1&isAllowed=y (accessed on 5 April 2021).

- 26. Mukarram M, Khan MMA, Zehra A, Choudhary S, Naeem M, Aftab T. Biosynthesis of lemongrass essential oil and the underlying mechanism for its insecticidal activity." In Medicinal and Aromatic Plants; 429-443. c2021a. p. Springer, Cham. https://doi.org/10.1007/978-3-030-58975-2 18.
- 27. Oerke E. Crop losses to pests. The Journal of Agricultural Science. 2006:144(1):31-43. Doi: 10.1017/S0021859605005708.
- 28. Panji HR. Some observations on the insecticidal activities of the fruit of Darek Melia azedarach (L). Res. Bull. Punj. Univ. N. S. Sci. 1964;15:4345-4346. https://doi.org/10.1515/znc-2011-3-406.
- 29. Plata-Rueda A, Martínez LC, Dos Santos M, Fernandes FL, Wilcken CF, Soares MA, Serrão JE, et al. Insecticidial activity of garlic essential oil and their constituents against the melanom beetle, Tenebrio Linnaeus (Coleoptera: molitor Tenebrionidae). Scientific Reports. 2017;7(1):464-466. DOI: https://doi.org/10.1038/srep46406.
- 30. Regnault R, Arnason V. Essential oils in insect control low - risk products in a high - stakes world. In Annual Review of Entomology. 2012;57:405-424. DOI: 10.1146/annurev-ento-120710-100554. Doi: 10.1146/annurev-ento-120710-100554.
- 31. Regnault-Roger C. Recherche de nouveaux biopesticidesd'origine vegetalea caracte'reinsecticide: de: de: de: de marches me thodologiques et application aux plantes aromatiques me diterrane ennes. Biopesticides d'origine végétale (2e éd.). 2008;98:25-50.
- 32. Regnault-Roger C. Essential oils in insect control KG. JM, Mérillon (Eds.). Ramawat and Natural Products, Springer-Verlag Berlin Heidelberg; c2013. p. 4087-4107. DOI: 10.1007/978-3-642-22144-6\_181.
- 33. Sanghong R, Junkum A, Chaithong U, Jitpakdi A, Riyong D, Tuetun B. Remarkable repellency of Ligusticum sinense (Umbelliferae), an herbal alternative against laboratory populations of Anopheles minimus and Aedes aegypti (Diptera: Culicidae). Malaria Journal. 2015;14(1):305-307. DOI: https://doi.org/10.1186/s12936-015-0816-y.
- 34. Shahriari M, Zibaee A, Shamakhi L, Sahebzadeh N, Naseri D, Hoda H. Bio-efficacy and physiological effects of Eucalyptus globulus and Allium sativum essential oils against Ephestia kuehniella Zeller

(Lepidoptera: Pyralidae). Toxin Review. 2019;39:422-433.

- 35. Tu H, Qin Y. Repellent effect of different celery varieties in *Bemisia tabaci* (Hemiptera: Aleyrodidae) Biotype, Q. Journal of Economic Entomology. 2017;110:1307-1316. DOI: 10.1093/jee/tox110.
- 36. Witting-Bissinger BE, Stumpf CF, Donohue KV, Apperson CS, Roe EM. Novel arthropod repellent BioUD, is an efficacious alternative to DEET. Journal of Medical Entomology. 2008;45(5):891-898. DOI: https://doi.org/10.1603/0022-2585.